

KARNOV'S REVENGE User's Manual

Using the Controller

Thank you for purchasing our NEO-GEO HOME SYSTEM cassette, "KARNOV'S REVENGE." Before playing, we recommend that you first read through this user's manual to understand and enjoy this new type ACTION OF FIGHTING game with WEAK POINT SYSTEM.

FIGHTENTS'S	
Prologue	
Characters & Super Attacks 8 Notes on Use 23	

To all Fighters -Notice: Holding of Great Grapple-

Great Grapple of this year is going to be held soon.

Maybe, this will be the last competition.

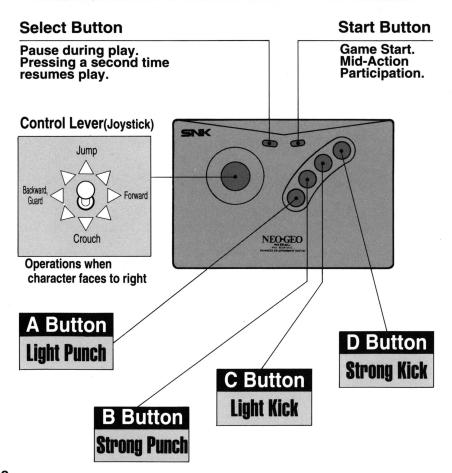
Last year, I dropped the match... but, I will not let that happen

gain.
The humiliation will be returned to all of you this time!
You fighters, I am very much looking forward to your participation.


P.S. This time, you will see a few special unknown guests.
Let's hope to fight them!

The invitation letter from Fighter K, the strongest man, has put a flame of fighting sp on the hearts of fighters of the last competition. The history of battle is now moving towards its new stage.

MASTER THE BASIC CONTROLS / Using Controller



\star other advanced operations \star



Throwing Technique

Approach the opponent and press the B Button.

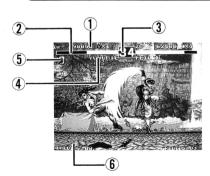
With the throwing technique, give great damages to your opponent.

Back Step

Shift the joystick backward twice.

Jump back, and you're ready for the next attack to your opponent.

GAME SCREEN, RULES / Explanation of Screen



- (1) Score Display
- ② Life Gauge: When the power meter reaches 0, 1 Round is lost.
- 3 Match Clock: When time reaches 0, player with more life gauge wins.
- (4) Name of Character
- ⑤ Victory Mark: 2 Round winner can proceed to the next match.
- © Continue: Number of available continue play.

LET'S GO TO THE FIGHTING GROUND! / Starting Play

1) TITLE SCREEN

Place the cassette into the console and turn the power on, then the title screen will appear. Press START Button on the controller to start play. In 2-Player Competition, press START Button on the 2P controller.

2 DIFFICULTY SETTING

There are levels of difficulty for VS COMPUTER mode. Choose EASY (Weak), NORMAL (Standard), or HARD (Strong) using Joystick and confirm by A Button.



3 HOW TO PLAY SCREEN

Fundamental operations are displayed in animation. To skip the screen, press the A Button



4 MEMORY CARD LOADING

When memory card is inserted to the console, the LOAD screen will appear. If you choose YES, you can begin the game from the stage at which you left off at the previous time. (Refer to P.19.)



5 CHARACTER SELECTION

Move the cursor to the desired character with the joystick and press A Button to select. The same characters can be selected at 2P mode.

COLOR SELECTION

Press D Button to select different colors for the same characters' clothes.




GAME START Selected character and stage are displayed on the screen, then the game stars. Press A Button to skip the demonstration.

If a second controller is connected to the console, a second party can enter the game by pressing the START Button on the 2P controller.

GIVE YOUR HARD BLOW TO HIS WEAK POINT! / The Weak Point System

Each fighter in the Great Grapple has his/her own weak point. If your attack hits your opponent's weak point, you can deprive him/her of the power. But take care not to be hit your own weak point!!





Super attacks and data of all characters.

Proud and Splended 13 FIGHTERS

"Great Grapple".....

the mysterious fighter, Mr.K, sponsored an underground match to win the greatest fighter in the world again.

After being defeated decisively in previous battles,
Mr.K has been burning the flame of humiliation.

For revenge, Mr.K has sent them invitation and 9 fighters in the last match and 2 new participants gather here.

Their one year's hard training will surely give much excitement to the mysterious fight with Mr.K.

Now they are about to plunge into the flame of battle.

WHO WILL BE ABLE TO TASTE THE GLORIOUS WINE OF VICTORY?

Find out other hidden Super Attacks.

Operations when the character faces to right.



RAY MCDOGALL

After the last competition, he returned to the job at Los Angeles Police Department. But he had to live empty and unsatisfactory days of chasing criminals. Then the letter from Mr.K was delivered to him. He now starts on the journey with his much more sharpened technique.

Country: U.S.A.

Occupation: police detective

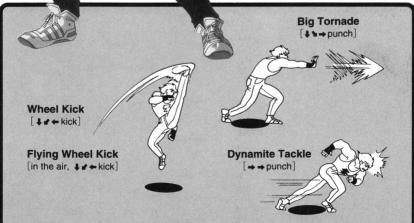
Date of Birth: 1967.3.21

Blood Type: B

Height/Weight: 185cm/95kg

Likes: curry and rice, hamburger(easy to take!), coffee

Dislikes: tobacco, doctor






RYU YUNGMIE

With her excellent sense for fight, Yungmie has become the young queen in the Tai Kwando world. Since her parents had left for a mysterious fighting competition three years ago, Yungmie went for the journey to find them, then the invitation letter was delivered.


Country: South Korea
Occupation: tour conductor
Date of Birth: 1972.1.2
Blood Type: AB
Height/Weight: 166cm/54kg
Likes: Korean barbecue, Tai Kwando, mama & papa
Dislikes: weak person, liquor





ZAZIE MUHABA

Zazie loves the great nature of Africa and the art of Karate. Though the nature protection organization established by himself has been threating poachers, it fell into the deep financial difficulties now. To financially save the organization, he took part in the competition.

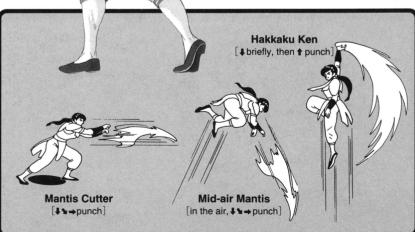







RYU FEI-LIN

Gained the top status as a Beijing Opera actress, Fei-Lin one day hit upon a wonderful idea. "Will it be great to make a documentary film of myself fighting gracely in Great Grapple, isn't it?" She is going to show the film titled "PASSAGE TO QUEEN" in Hollywood.







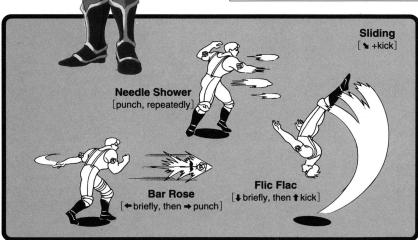





JEAN PIERRE

Jean, after gaining desired treasure, has been losing the target of life and spending his time in the boring study of geology. One day he participated in the Paris Gymnastic Competition to be humilated of 9.97 points instead of 10, he made preparations for the next journey.

Country: France
Occupation: research fellow at Sorbonne University
Date of Birth: 1969.9.15
Blood Type: AB
Height/Weight: 183cm/95kg
Likes: croissant, cafe'au lait, rose hip salad
Dislikes: Samchay, excrement of dogs(!!)








SAMCHAY TOMYAMKUN


He was enjoying a luxurious life with his little brothers. But he recently wonders if it was the life he had been longing for. Then he donated all of his fortune to the orphanage and started on a journey. "I will win this time again, then have a true rich life together."





MATLOK JADE


During his days playing guiter at stages, he had a feeling that something is missing in his life. The invitation letter, then, refreshed him to plunge himself into the vortex of fight. Matlok said good bye to his fellow musicians and his days as a musician.....





LEE DIENDO

The letter came from the man who defeated his great father Gentoku. As the strong feeling of revenge has now gone, he wished to fight him again without any private intension. His grandfather encouraged him also to try his real power, not arising from anger.








With the fame won at the previous battle, he has been participating in parties in political and financial worlds, devoting himself to his business. But his fading pride was awakened by his wife's remarks. "You are a man to devote your life to fight, I know."





MEMORY CARD FUNCTION

LOAD & SAVE, INITIALIZATION

Using MEMORY CARD (sold separately) you can easily SAVE and LOAD data of the game. This function enables you to restart your game from the stage you left off, instead of starting from the beginning.



ETO LOAD

Insert the MEMORY CARD into the memory card slot on the NEO GEO system. "LOAD DATA" appears on the screen before the start of the game. Select "YES" with the joystick and confirm with the "A" button.

TO SAVE

Insert the MEMORY CARD into the memory card slot on the NEO·GEO system. After playing the game, "SAVE DATA" appears on the screen. Select "YES" with the joystick and confirm with the "A" button.

*Note that previous data will be deleted when new data of the same title is saved.

EINITIALIZATION

Note that the NEO•GEO MEMORY CARD must be initialized using the NEO•GEO HOME SYSTEM before it can be used.

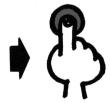
①Install any NEO·GEO game cartridge into the NEO·GEO HOME SYSTEM and turn the power on.



Push the "Reset" button on the console while holding down A. B. C & D buttons on the 1P controller.



When "MEMORY CARD UTILITY MENU" appears on the screen, select "INITIALIZATION" and follow the on-screen instructions.



Press "A" button when completed.

NOTES ON USING MEMORY CARD

- A NEO GEO game cartridge is necessary when SAVE & LOAD data on the MEMORY CARD.
- Do not remove the MEMORY CARD or game cartridge from the console during LOAD or SAVE. Do not turn off the power until LOAD or SAVE is completed.
- Make sure that the MEMORY CARD is inserted into slot with the markings matching the console.
- IC cards other than NEO·GEO MEMORY CARDS are invalid for use on the NEO·GEO SYSTEM. Use NEO·GEO MEMORY CARDS designed for NEO·GEO SYSTEM only.

NOTES ON USING CARTRIDGE

- This cartridge is compatible only with NEO GEO HOME SYSTEM.
- Please turn the machine OFF before inserting or removing the game cartidge.
- Do not expose this cartidge to extreme temperatures or severe shock. Never attempt to take this cartridge apart as it may damage the sensitive components within.
- Exposing the cartridge to water or dirt may result in damage to the cartridge.
- Cleaners such as thinner, benzine, or alcohol should not be used this cartridge.
- When not in use, disconnect the console from its power source.
- Do not connect NEO•GEO HOME SYSTEM to a Projection TV. It might cause burn on the screen.

To get the most enjoyment out of this and other NEO•GEO video games, we encourage you to follow the suggestions below.

- Be sure to take a break at least once every hour. When you are very tired or are sick, it is best to refrain from playing until your body has returned to normal.
- Be sure to play video games in a bright environment at a healthy distance from the television screen.

[EPILEPSY WARNING] Please read before playing the NEO·GEO system

• The perception of certain flashing light patterns, bright light patterns or auditory sound patterns, commonly found in our daily environment, as viewed or heard by a small segment of the population, can lead to epileptic seizures. If you have an epileptic condition, please consult your physician before playing video games. Individuals who have not experienced any previous seizures, may have an undetected epileptic condition. If you experience any of the following symptoms while playing video games, consult your physician; involuntary muscle contractions, auditory seizures, altered vision, mental confusion, disorientation and convulsions.







NEO ADVANCED ENTERTAINMENT SYSTEM GEO

