

NEO.GEO SYSTEM NGH-010 CYBER LIP USER'S MANUAL



# 

#### AC2016

The population of humans was growing fast enough to expend nearly all natural resources on earth. Earth was about to face a real crisis. The Federal Government was beginning to plan for space exploration for rescuing earth by undertaking "a space colony enterprise". Together with the colony construction, the study of mighty androids for working in space was continuing with rapid progress. Artificial life which would help determine the destiny of human life was about to be born.

#### AC2020

A Brutal alien appeared in front of the humans who had succeeded in space exploration.

The Federal Government decided to deploy military androids to function under the command of the Super Computer.

The people welcomed the military colony co5 equipped

with the most advanced and modern technology with open arms.

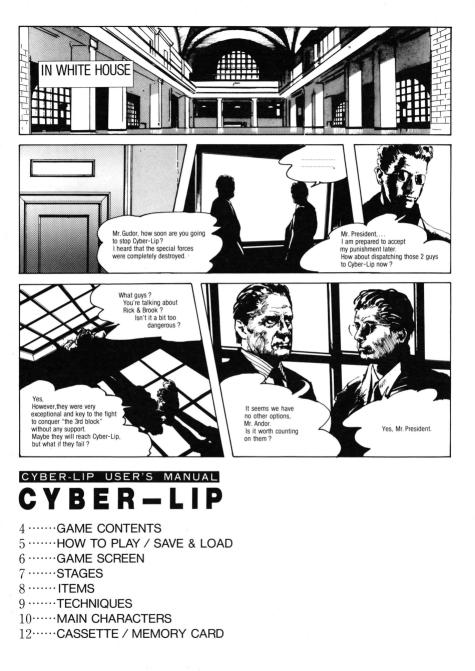
#### AC2030

10 years later human greed caused sudden tragedy when the humans became intoxicated with their own prosperity.

The co5 androids which previously had been protecting the humans from "alien" suddenly malfunctioned and revolted.

The Federal Government announced that it was due to a malfunction of Cyber-Lip, the famed super computer various distortions

of science were being created causing mass chaos.





# GAME CONTENTS

#### OBJECT

Control Rick & Brook to beat the enemies "Humanoid" and "Alien" by gathering various items to solve the big mystery.

#### **HOW TO START**

Game starts when you press either 1 or 2 controller. Simultaneous 2 player start if you press the start button on both controllers.

#### OROP-IN

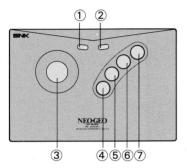
The second player can drop in if he press the start button on his controller during 1 player.

#### CONTINUE

When the number of remaining hero becomes 0, it goes to "continue mode". You can resume playing from that point if you press the start button before "count down" reaches 0.



# CONTROLS



#### SYBER-LIP CONTROLS

- ① Select button ···· Pause.
- ② Start button ……Game Start.
- ③ Joystick ……… Moves hero & directs area of fire power. (4 directions).
- ④ A button………To shoot weapon.
- ⑤ B button .......Jump. (Mixed use of joystick control in the air).
- **(C)** button Select item.
- ⑦ D button ······Not used.

## SAVE & LOAD

#### SAVE

Insert memory card into console in advance.

When "continue countdown" reaches 0, you can select whether you want to save or not.

#### • LOAD

Turn power ON and insert memory card.

You can select whether you want to load or not by pressing the start button.

\*Memory card is necessary to save or load.

If you insert the memory card after you have already pressed the start button, load will not work.

# GAME SCREEN

(5)

6

#### **• INDICATION OF GAME SCREEN**

- ① Present Score.
- 2 High Score.

2

3

(4)

- Sixed Time: One life left when time reaches 0. (Only in 1st & 2nd area)
- 4 Remaining life.
- S Present weapon in use.

NORMAL

Semaining bullets of current weapon. (Gun automatically changes into another weapon when AMMO reaches 0.)

## STAGE

There are 7 stages. In the 3rd through 6th stage, you will see the "minus stage". Inside the military fortress "Colony co5" which is the main part of the game, you will experience Labyrinth (or a Maze) and each stage is connected up and down by an elevator.

#### 1st stage (Ghost Town of New York)

The mad android and alien have come and settled in the trashed Manhattan area, where it has become a "No trespassing" area.

#### 2nd stage (Colony co5: residential area)

This used to be a quiet and prosperous area that has completely become a noman's land by the order from the military fortress headquarters. There will no longer be peace and silence there.

#### 3rd stage (Colony co5: industrial area)

This area was used by humans, however, since they were forced out by the super computer to established a military fortress, it has become and android factory. Rumor is spreading that they are making more awful things than just androids.

The further you proceed, your mission becomes clear and soon what puzzled you will become clear, and the mystery will unravel.

# ITEMS

#### • WEAPON ITEMS

You will get them by beating special enemies. You can proceed more efficiently with them.

NORMAL BULLET		You have them from the beginning. The number of bullets are unlimited.
AUTO BULLET		Weapon to make normal fire into continuous firing.
FIRE BULLET	Ð	Weapon to burn down enemies. Use according to remaining energy.
WIDE BULLET		Weapon to shoot in 3 directions. Gives damage to a wide area.
BAZOOKA	⊕	One shot delivers major damage to enemies.
GRENADE		Explosion covers wide range and delivers major damage to enemies.

Press C button to change your weapon.

#### • SPECIAL ITEMS

You can use soon after you pick these up. Use together with other weapon items.

COABOT Surrounds player to protect hero.



# TECHNIQUES

#### • JUMP DOWN

In high places, press "jump button" with lever down to do a quick jump down.

#### SLIDING

Besides jumping down, a stylish sliding is done on the ground when you press the jump button with the lever down.

#### • JUMP

Press jump button for high jump. Hero is controllable to some extent while in the air.



## MAIN CHARACTERS



Name : Rick Age : 22 Sex : Male Blood : A

Born in colony co5 in AD: 2008. After his parents were killed by aliens, he applied for the hired troops. He's been acting together with Brook since he met in the ghost town of New York.




Name : Brook Age : 28 Sex : Male Blood : O

Born in Chicago in AD: 2002. He was a war hero renegade, however, he discharged himself from being a soldier at the age of 24, for a certain woman he had strong feelings for. Later on, he met Rick and they formed an unrivaled combination. His wife is now dead due to the on-going war.



#### **Huron Droid**

This is the android manufactured by "Huron Enterprises". They are under contract with the Federal Government to develop military androids. Armed Cavalry Soldier Android uses various weapons depending on the situation. Uses a flame thrower, with great mobility.





**Gruesome Killer** This is some unknown life. Attack from wired body and is unpredictable when you encounter him.

## [ATTENTION]

- This product can only be used on the NEO GEO Rental System.
- Do not disassemble !! Contains high precision parts!
- Avoid dropping or other strong shocks. Keep away from extreme temperatures.
- Do not touch terminal. Avoid exposure to water and dust.
- Damage may be caused if cleaned with thinner or benzine.
- After game play, pull AC adaptor from outlet.

## [MEMORY CARD PRECAUTIONS]

- Insert the memory card as the arrow shows.
  During load/save for memory card, do not insert or pull out the memory card or game cartridge. Do not shut off the main switch!
- Keep water and dust away from the connector of NEO•GEO memory card.



NEO-GEO IS A TRADE MARK REGISTERED BY SNK.