



System are trademarks of Nintendo of

America Inc.

THIS OFFICIAL SEAL is your assurance that Nintendo® has reviewed this product and that it has met our standards for excellence in workmanship, reliability and entertainment value. Always look for this seal when buying games and accessories to ensure complete compatibility with your Nintendo Entertainment System®.



THANKS FOR CHOOSING THE PUNISHER™ BY LJN

FOR THE NINTENDO ENTERTAINMENT SYSTEM®.

PLEASE READ THIS ENTIRE MANUAL TO GET THE

MOST ENJOYMENT OUT OF THE GAME.

SAFETY FIRST...

Always make sure the power to your NES Control Deck is
TURNED OFF before inserting or removing the GAME PAK.

This is a high precision game with complex electronic circuitry. It should not be stored or used in places that are very hot or cold.

Never hit or drop it. Never attempt to open it or take

Don't touch the connectors or get them wet or dirty; this will damage the game circuitry. Keep them clean by storing the GAME PAK in its protective case.

Don't clean with benzene, paint thinner, alcohol or similar solvents.

WARNING: DO NOT USE WITH FRONT OR REAR PROJECTION TV. Do. not use a front or rear projection television with your Nintendo Entertainment System® ("NES") and this video game. Your projection television screen may be permanently damaged if video games with stationary patterns are played on your projection television. Similar damage may occur if you place a video game on hold or use your projection television with game, neither LJN Ltd., Acclaim Entertainment nor Nintendo of America Inc. will be liable for any damage. This situation is not caused by a defect in the NES or this game; other fixed or repetitive images may cause similar damage to a projection television. Please contact your TV manufacturer for further information.

HERE'S THE STORY ...

The Punisher wasn't

A always what he is today. There was a time when there wasn't any Punisher...there was only Frank Castle, an ex-Marine, police investiga-

tor and family man.

since that day Frank Punisher has taken his

eliminate crime. The

One day however, his wife and chilnocent victims of a "mob hit". Ever Castle has no longer existed...the place...and his sole purpose is to problem with the Punisher is that

he sometimes goes too far. As he likes to say, "I hand out my own type of justice." Well, this hasn't made him many friends down at Police Headquarters. So the Punisher works alone.

Kingpin, the biggest of the big bosses (and the man behind "the hit")

it...which leaves only one man to do the job...the

Punisher.

LET'S GET STARTED

You've got to fight

your way past armies of

Kingpin's flunkies and minor league bosses in order to get to the master of crime himself. Nobody is willing to help, so you've got to do it alone. Just you and your arsenal of some of the most sophisticated portable weaponry known to man.

...but remember, while you're out hunting them...they're out hunting you!

You start off with a choice of three minor, yet still ruthless crime bosses to go after. Use the control pad arrows to position the crosshairs over the wanted poster and press the A button to select the criminal you want to go after first.

You will find yourself on a street somewhere in New York City armed with an Automatic

Machine Pistol, 300 rounds of ammunition and 3 grenades. If you play your cards right, you will come across additional ammo, grenades and weapons upgrades as you progress through the streets during your mission. If you pick up the Automatic Assault







Rifle or the Surface-to-Surface (their own supply of shells. You

Rocket Launcher, they will come with can pick up additional shells for the Assault

Rifle throughout the streets, but if you ever get down to zero, you will get the Machine Pistol back with the same number of rounds that you had before. The same is true when you use up your 3 shell for the Rocket Launcher. If your Machine Pistol runs out of ammo, it will only fire single rounds—you will never be left without firepower.

You start the game with a full energy gauge. You can increase the size of the gauge by picking up Keylar Vests when you see them. (Remember, you shooting them.) To restore lost energy, pick up the First Aid your energy gauge reaches zero, you lose a life. Here is a of pickups and bonus items scattered throughout the streets:





Assault Rifle



Extra Shells



First Aid



Grenade



Extra Life



Kevlar Vest

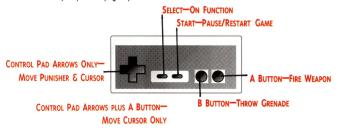


Rocket Launcher

The background will automatically scroll from right to left, and you will be able to move from side-to-side by using the control pad arrows. Pressing the A Button will fire whatever weapon you're carrying. While you're firing, however, you won't be able to move. The crosshairs should be used to aim at your targets, but you will

be standing still at this time. Press the B Button to throw a grenade.

You will be up against some pretty tough customers. They will come at you fast, often and at all angles. Some will pop out from around a corner, fire off a few rounds and then duck back. Others will stroll by as if they couldn't care less, then they will quickly turn and shoot. Try your best to get all of them, because if you don't, they'll probably get you.



You will also come across some special situations that require more than just accurate shooting...sometimes you'll just have to "let it all fly" and strafe the background. Keep on your toes and use your head...making it all the way to Kingpin is no easy task.




Eventually, you'll be up against the end-level boss you selected. You'll have had to fight your way through a veritable army of his "soldiers" to get to this point, but once you're here, you'll be fighting one-on-one for all the marbles. These bosses prefer to fight up-close and will rush right up to you and start swinging. At this time, your crosshairs will disappear and you'll have to engage in hand-to-hand combat. You will have to by using the control pad punch and kick instead of shoot. Do this arrows in combination with the A or B buttons.

If you manage to defeat the end-level crime boss, you will find your-self back at the wanted poster wall, where you will have to choose a different "low-life creep" to go after. Because Kingpin is the most powerful of all of bosses (that's how he got his name), you won't be able to attempt to "put him down" until you eliminate all of the "small fry" first.

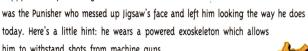
You will start each new mission with 5 grenades and 250 rounds of ammo.





of the 5 Here is a brief description "lesser" bosses and of Kingpin as well. You should at least get to know them before you set out o "remove" them by using Punisher style justice.

Jigsaw has taken over Rykers Island Prison, which is located in the middle of the bay just east of New York City. It is from here that he runs his criminal empire. You've got to somehow cross from the docks, across the water and past hordes of armed guards, then into the prison itself to get to Jigsaw. He's certainly not going to be too happy to see you though...remember it



him to withstand shots from machine guns.



COLONEL KLIEGG

Colonel Kliegg is the perfect example of what happens when the wrong people get the wrong type of military training. He is a former Marine who has gone a little nuts over the years. He continues, however, to be one of the Punisher's toughest foes. Colonel Kliegg is very adept at building weapons out of everyday objects, and enjoys hunting people down from within his heavily armored assault tank



HITMAN

He might seem like easy prey flying around in his one-man, open cockpit helicopter...but guess again. From his airborne position, Hitman can "do you in" either with machine gun fire or by lobbing gas grenades down on your head. He is an extremely agile and well coordinated fellow, so you had better watch out and take him seriously.





SIJO

A very large and powerful Ninja, Sijo is also amazingly quick and agile. He wears protective body-armor which allows him to withstand machine gun fire and he also has the ability to deflect thrown objects with his swords. As with any Ninja, Sijo is

an expert at hand-to-hand combat, but when he unleashes the power of his swords, he usually has the final

word in any confrontation.



ASSASSIN

The Assassin, is a professional killer for hire. A genius in espionage and a master of disguise...the leader of a high-tech ring of highly trained hit men whose favorite weapons are firearms of all sorts and gas bombs.





Considered the head of all criminal activity in New York City, the Kingpin is, and has always been the Punisher's primary target. Many people feel that if Kingpin can be eliminated, the lesser bosses will eventually "wipe each other out" in the battle to obtain power. It won't be an easy task though. You see Kingpin is a huge and extremely powerful character and his massive body can withstand the impact of bullets. This means you'll have



to defeat him in hand-to-hand combat. Funny thing is...he's considered unbeatable.

You'll have to think fast and It's been a long hard fight up

move even faster against Kingpin. to this point and you don't want to

fail now...not when you're finally within reach of your goal. Remember, Kingpin is a disease...and diseases must be eliminated.

JUST A HINT OR TWO

As you move through the streets of the city, you will occasionally see a newspaper laying around. That paper is the Dai-



ly Bugle and it could be very helpful to you. If you shoot it when you see it on the street, a headline



will be displayed for you to read. Pay close attention to these headlines...they could inform you of some special "news" that might lead you to the Kingpin or could possibly even save your life.

If you need additional time to read the headline, pause the game by pushing the Start button. Push Start again to resume playing.

As you're battling your way through the streets, stay alert and keep your eyes peeled. There are some special places such as subway station, manholes and locked doors that you might be able to enter. These may





be just alternate paths that you can take or they might contain important pickups. They usually require very precise circumstances before they can be entered; for instance, you won't be able to enter the subway unless you've

cleared the screen of all bad guys. Once the conditions are met, a special ${\tt ENTER}$ icon will appear pointing at the entrance. Shoot the icon to enter.

There is more than meets the eye in the backgrounds. There are many valuable items hidden in very unlikely places, so when you're not shooting the criminals on the street, shoot as much of the background as you can.

Just remember...the streets belong to the people, not the criminals.

Criminals are filth. The Punisher is here to clean the filth off the streets.

And one more thing; even though your mission is to clean up the streets...there are still some innocent bystanders out there. Don't get careless with your gunfire or your energy level will suffer.



NOTES



15)



OMPLIANCE WITH F.C.C. REGULATIONS

This equipment generates and uses radio frequency energy and if not installed and used properly, that is, in strict accordance with the manufacturer's instructions, may cause interference to radio and television reception. It has been type tested and

J of Part 15 of FCC Rules, which are designed to provide ence in a residential installation. However, there is no a particular installation. If this equipment does cause intercan be determined by turning the equipment off and on, the interference by one or more of the following measures:

found to comply with the limits for a Class B computing device

in accordance with the specification in Subpart reasonable protection against such interferguarantee that interference will not occur in ference to radio or television reception, which user is encouraged to try to correct the



Re-orient the receiving antenna



Relocate the NES with respect to the receiver



Move the NES away from the receiver



Plug the NES into a different outlet so that computer



and receiver are on different cir-

If necessary, the user should consult the dealer or an experienced radio/ gestions. The user may find the following booklet prepared by the Federal Communications Commission helpful:

television technician for additional sug-

How to Identify and Resolve Radio/TV Interference Problems

This booklet is available from:

cuits.

U.S. Government Printing Office Washington, DC 20402 Stock No. 004-000-00345-4.

LJN, LTD. LIMITED WARRANTY

LJN LTD. warrants to the original purchaser of this LJN software product that the medium on which this computer program is recorded is free from defects in materials and workmanship for a period of ninety (90) days from the date of purchase. This LJN software program is sold "as is," without express or implied warranty of any kind, and LJN is not liable for any losses or damages of any kind resulting from use of this program. LJN agrees for a period of ninety (90) days to either repair or replace, at its option, free of charge, any LJN software product, postage paid, with purchase, at its factory Service Center.

This warranty is not applicable to normal wear and tear. This warranty shall not be applicable and shall be void if the defect in the LIN software product has arisen through abuse, unreasonable use, mistreatment or neglect. THIS WARRANTY IS IN LIEU OF ALL OTHER WARRANTIES AND NO OTHER REPRESENTATIONS OR CLAIMS OF ANY NATURE SHALL BE BINDING ON OR OBLIGATE LIN. ANY IMPLIED WARRANTIES APPLICABLE TO THIS SOFTWARE PRODUCT, INCLUDING WARRANTIES OF MERCHANTABILITY AND FITNESS FOR A PARTICULAR PURPOSE, ARE LIMITED TO THE NINETY (90) DAY PERIOD DESCRIBED ABOVE. IN NO EVENT WILL LIN BE LIABLE FOR ANY SPECIAL, INCIDENTAL OR CONSEQUENTIAL DAMAGES RESULTING

FROM POSSESSION, USE OR MALFUNCTION OF THIS LIN SOFTWARE PRODUCT.

Some states do not allow limitations as to how long an implied warranty lasts


cidental or consequential damages so the above limitations and/or excluapply to you. This warranty gives you specific rights, and you may also have state to state and/or exclusions or limitations of insions of liability may not other rights which vary from

This warranty shall not be applicable to the extent that any provision of this warranty is prohibited by any federal, state or municipal law which cannot be pre-empted.

Distributed by Acclaim Distribution, Inc. LJN Ltd. 1 Spring Street, Oyster Bay, NY 11771. (516) 624-9300.



The Punisher* © 1989 Marvel Entertainment Group, Inc. All rights reserved. The Punisher and the likeness thereof are trademarks of Marvel Entertainment Group, Inc. Nintendo* and Nintendo Entertainment System* are registered trademarks of Nintendo of America Inc. Game Pak (NES-CP). LIN* is a registered trademark of LIN, Ltd. © 1990 LIN, Ltd. Made in Japan



GO HEAD-TO-HEAD,

WIRELESS!
With the Nintendo® Double Player™
Wireless Head-To-Head System From Acclaim.™









- For 1 or 2 players
- Twin Turbo **Rapid-Fire**
- Slow Motion Mode
- Accurate Up To 30 Feet

TWO EXCITING MISSIONS IN ONE INCREDIBLE GAME!



- A DOUBLE MISSION TO SAVE THE FUTURE!
- HI-SPEED HOVERBOARD ACTION IN THE YEAR 2015!
- GUN-SLINGING MAYHEM IN THE WILD WEST!

Printed in Japan

Back to the Future Part II & III™ © 1989, 1990 Universal Studios, Inc. & Amblin Entertainment, Inc. All rights reserved. Nintendo®, Nintendo Entertainment System® and the official seals are trademarks of Nintendo of America Inc. UN® is a registered trademark of UN Ltd. All rights reserved. © 1990 UN Ltd.